California's Green Economy

Green Collar Jobs Council December 8, 2009

> Bonnie Graybill, Deputy Division Chief

California Labor Market Information Division

Understanding the Green Economy

What is California LMI Doing/Planning?

- Collaborate to expand knowledge
 - with federal/state/local research partners to review existing research and identify information gaps
 - with state and local partners to define workforce needs and support workforce development
 - with control entities and utilities responsible for bringing about climate change
- Respond to state and national information needs
 - Share knowledge across agencies and geographic areas
 - Host a shared "green web page" that addresses existing research, survey methods and tools; national, state and local activities; legislation; See our page at <u>http://www.labormarketinfo.edd.ca.gov/?pageid=1032</u>
- Survey California businesses to establish baselines of green employment and green business practices
- Conduct and publish career research to support workforce development

National Partnerships and Learning

- National Workforce Information Council (WIC) Green Jobs Study Group
 - WIC commissioned the Green Jobs Study Group to define and recommend methods for measuring green jobs
 - Eight states including California, BLS, O*NET (briefly)
 - (Not as easy as it sounds...)
- See Study Group reports.
 - Workforce Information Council web site "green jobs page" <u>http://www.workforceinfocouncil.org/GreenJobs.asp</u>
 - Final report of the Workforce Information Council Green Jobs Study Group <u>http://www.workforceinfocouncil.org/Documents/WICGreenJobsStudyGroupReport-2009-10-01t.pdf</u>

Department of Labor Learning

Occupational Information Network (O*NET)

- "Green Economy Sector"
- Green enhanced skills
- Green increased demand
- New and emerging green occupations

http://online.onetcenter.org/find/green

- Bureau of Labor Statistics (BLS) plans to study the green economy include
 - Industry survey adapted from Quarterly Census of Employment and Wages (QCEW) Annual Refile Survey
 - Occupational survey adapted from Occupational Employment Statistics (OES) survey
 - Develop career information materials
 - Beginning in 2010- 2011

New Resources and Opportunities

- Employment and Training Administration Green Economy LMI Improvement Grant Competition
- Notified in mid November that our state proposal would be funded. Planned activities include:
 - Analyzing the results of our green employer survey currently being conducted
 - Conducting green occupational skills research;
 - Improving skills transference by evaluating occupational skill assessment tools, defining the relationships between assessment results and occupational characteristics, and automating the connection of these results to available labor market information;
 - Creating an online statewide green training inventory; and
 - Improving electronic information delivery through enhancements to the Labor Market Information Division's information technology infrastructure.

Our Working Definition of Green

Green jobs produce ("supply") goods or services that result in:

■ Generating and storing renewable energy

Recycling existing materials

- Energy efficient product manufacturing, distribution, construction, installation, and maintenance
- Education, compliance and awareness
- Natural and sustainable product manufacturing

For the complete definition see:

http://www.labormarketinfo.edd.ca.gov/contentpub/GreenDigest/Californias-Draft-Definition-Green-Industries.pdf

Sustainable Practices Increase Demand

Important caveat...

- LMID's definition focuses on the "<u>supply</u>" side
- Sustainable business practices (the "<u>demand</u>" side) are equally important to California's green economy
- Demand leads to increased pressure for additional supply of products and services
- Survey covers "supply" and "demand" separately

Green Economy Survey Details

- First mailing in May 2009
- Over 50,000 businesses across the California economy; all industries, all sizes, all areas
- 5.2M employment in surveyed firms
- Goal is to create a baseline measure of
 - Number of workers in green or clean product manufacturing and/or services
 - Number of businesses that have adopted green practices
 - Emerging occupations for further study related to skills and workforce needs
- Partnering with Community Colleges, Air Resources Board, California Energy Commission, California Workforce Investment Board, Economic Strategy Panel, Employment Training Panel, and others

California's Preliminary Survey Responses

- Over 14,000 employers have responded
- 9.2 percent of employers report employees working on green products and services
- About 3.7 percent of all workers are working on green products and services
- About two-thirds of green workers spend more than half time on green aspects of job
- 62 percent of employers report using at least one green business practice
- Almost 80% of current green workers were trained on the job
- About 8% of employers in our initial sample have gone out of business during this difficult time in our economy

Comparison to Other States' Recent Green Workforce Surveys?

Green as a percent of total employment

California Washington Oregon Michigan

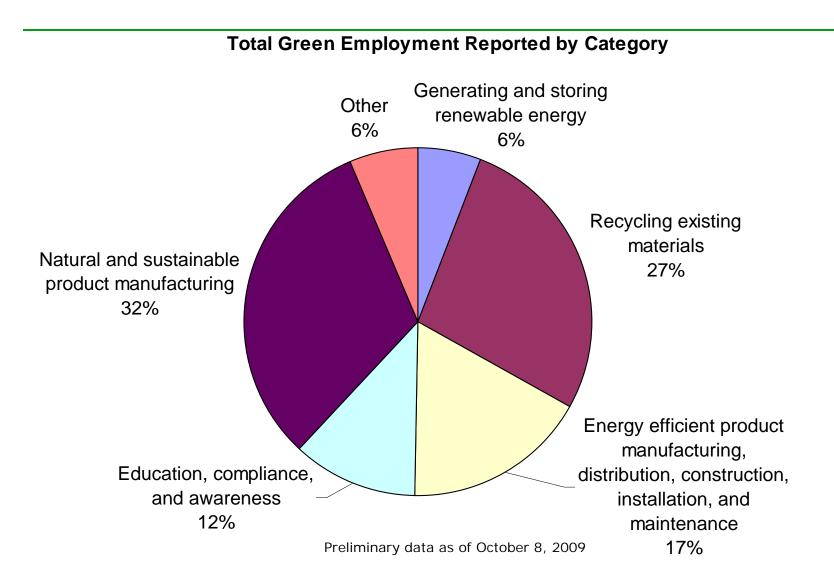
3.7 % (Prelim) 1.6 % 3.0 % 3.0 %

Caveat...Definitions vary somewhat between states...

Renewable energy, recycling, and energy efficiency are in each states definition Energy Efficiency Recycling

Renewable Energy

Green Workers Reported



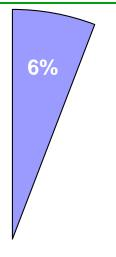
Generating and storing renewable energy

Top industries

- Professional and Business Services
- Utilities
- Wholesale Electronic Markets and Agents

Top occupations

- Architects, Except Landscape
- Alternative Energy Engineers
- Electrical Engineers
- Heating and Air Conditioning Technicians and Installers
- Wastewater Technicians and Operators
- Plumbers, Pipefitters, and Steamfitters
- Solar Photovoltaic Panel Installers and Technicians
- Air Quality Engineers; Air Pollution Specialists; Air Resources Engineers
- Building Performance or Retro-Fitting Specialists
- Electricians



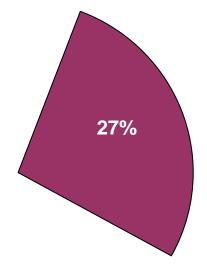
Recycling existing materials

Top industries

- Merchant Wholesalers, Durable Goods
- Waste Management and Remediation
- Educational Services
- Fabricated Metal Product Manufacturing
- Professional and Technical Services

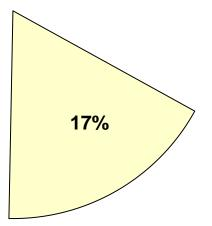
Top occupations

- Recycling Center Operators
- Assemblers
- Hazardous Materials Removal Workers
- Heating and Air Conditioning Technicians and Installers
- Wastewater Technicians and Operators
- Construction Managers
- Sustainable Farmers and Farm workers
- Industrial Production Managers
- Plumbers, Pipefitters, and Steamfitters
- Air Quality Engineers; Air Pollution Specialist; Air Resource Engineers Preliminary data as of October 8, 2009



Energy efficient product manufacturing

- Top industries
 - Specialty Trade Contractors
 - Computer and Electronic Product Manufacturing
 - Construction of Buildings
 - Professional and Technical Services
 - Management of Companies and Enterprises
- Top occupations
 - Assemblers
 - Heating and Air Conditioning Technicians and Installers
 - Electricians
 - Architects, Except Landscape
 - Carpenters
 - Construction Managers
 - Energy Auditors, Home and Commercial
 - Hazardous Materials Removal Workers
 - Building Performance or Retro-Fitting Specialists
 - Plumbers, Pipefitters, and Steamfitters Preliminary data as of October 8, 2009



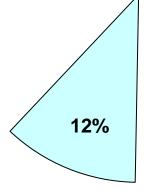
Education, compliance and awareness

Top industries

- Professional and Technical Services
- Educational Services
- Food Services and Drinking Places
- Membership Associations and Organizations
- Utilities

Top occupations

- Assemblers
- Plumbers, Pipefitters, and Steamfitters
- Heating and Air Conditioning Technicians and Installers
- Architects, Except Landscape
- Electricians
- Construction Managers
- Carpenters
- Alternative Energy Engineers
- Wastewater Technicians and Operators
- Environmental Engineers



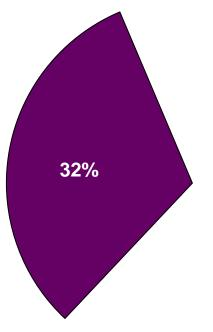
Natural and sustainable product mfg

Top industries

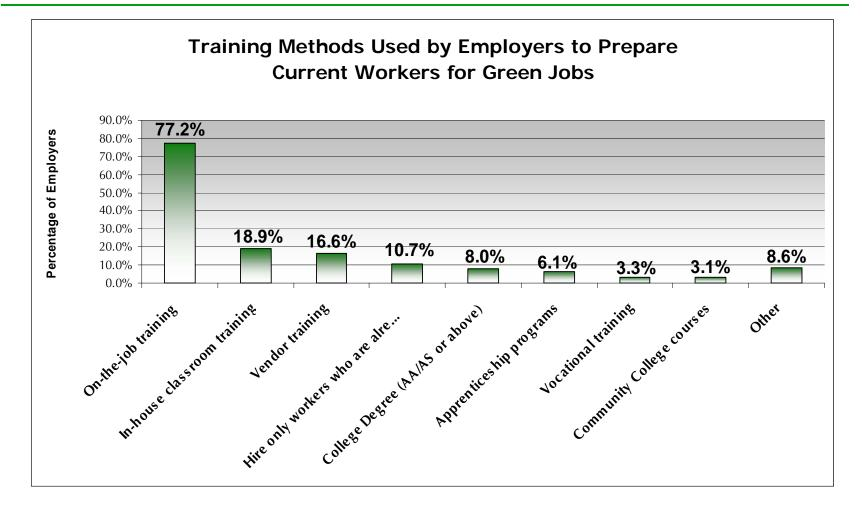
- Crop Production
- Food Manufacturing
- Paper Manufacturing
- Fabricated Metal Product Manufacturing
- Nonmetallic Mineral Product Manufacturing

Top occupations

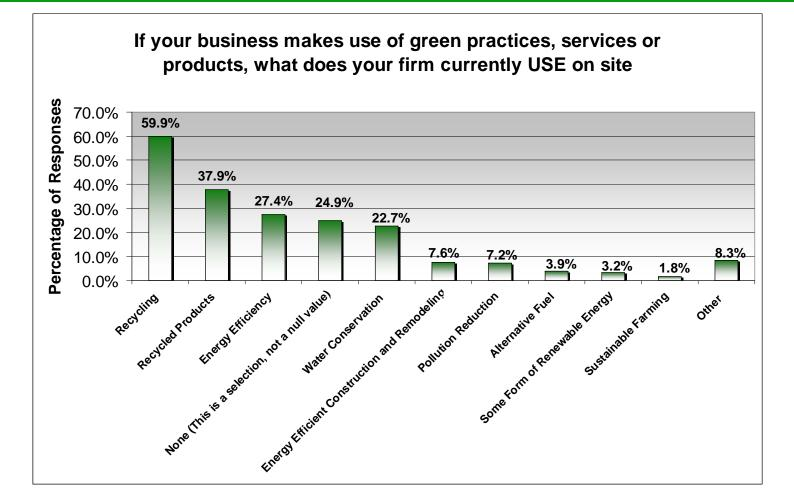
- Sustainable Farmers and Farmworkers
- Assemblers
- Recycling Center Operators
- Carpenters
- Biomass Collectors
- Industrial Production Managers
- Biological Technicians
- Construction Managers
- Soil and Plant Scientists
- Hazardous Materials Removal Workers Preliminary data as of October 8, 2009



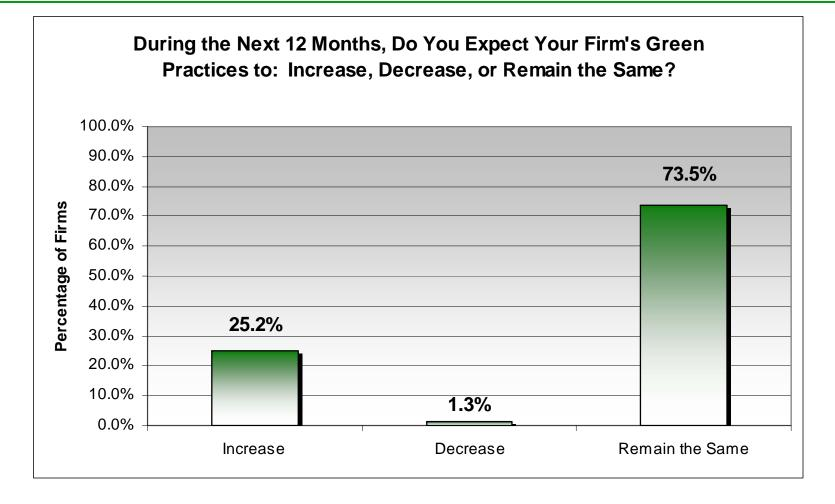
Preparation of Current Green Workers – OJT!



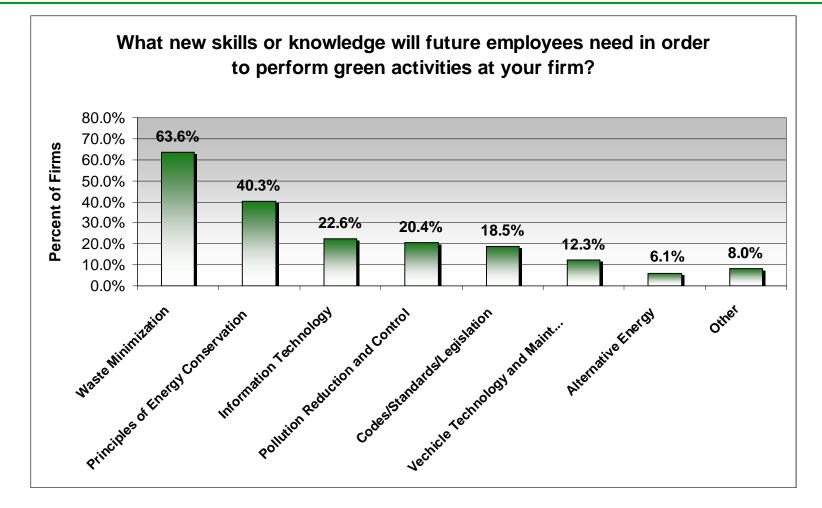
Sustainable Practices – Current



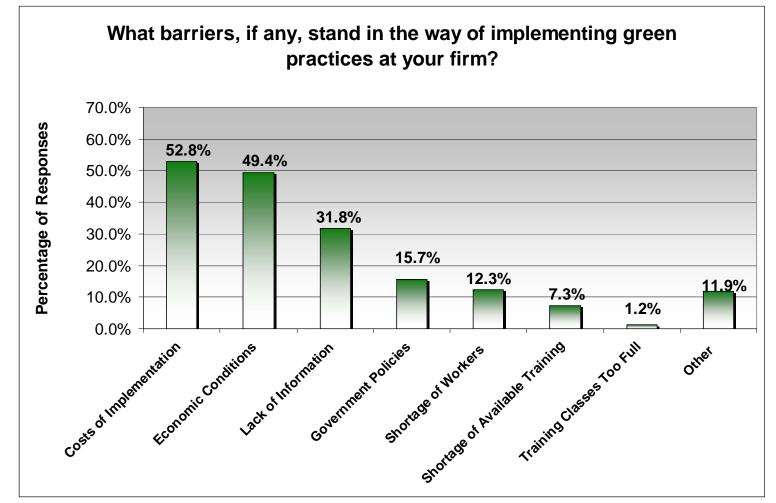
Sustainable Practices – Expectations



Sustainable Practices – Skill Needs

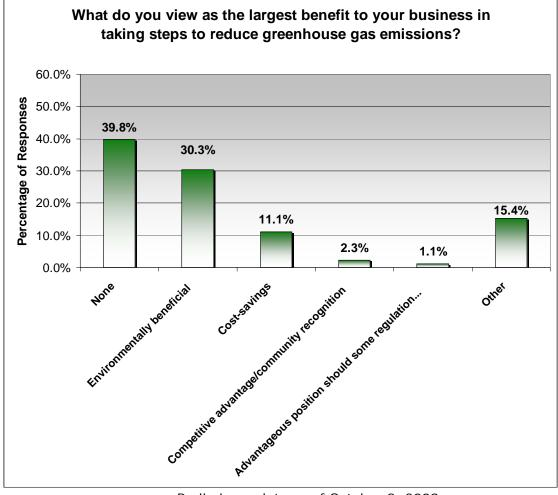


Sustainable Practices – Barriers



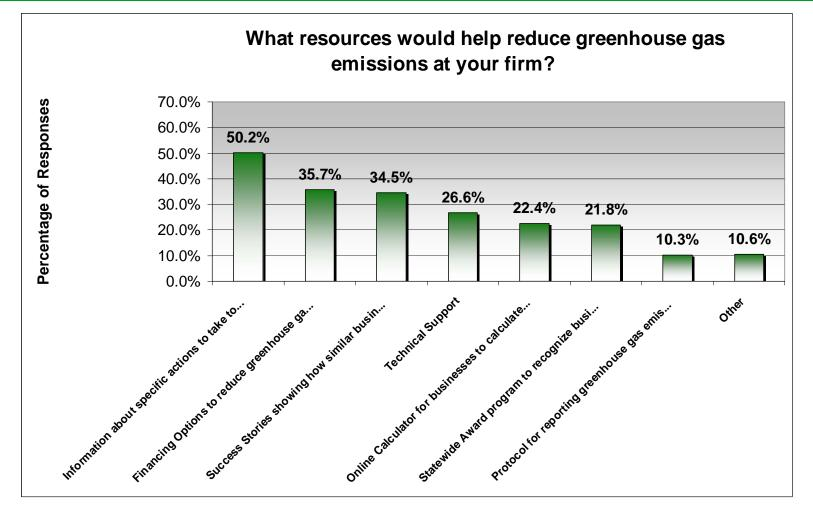
Preliminary data as of October 8, 2009

Sustainable Practices – Benefits



Preliminary data as of October 8, 2009

Sustainable Practices – Resources



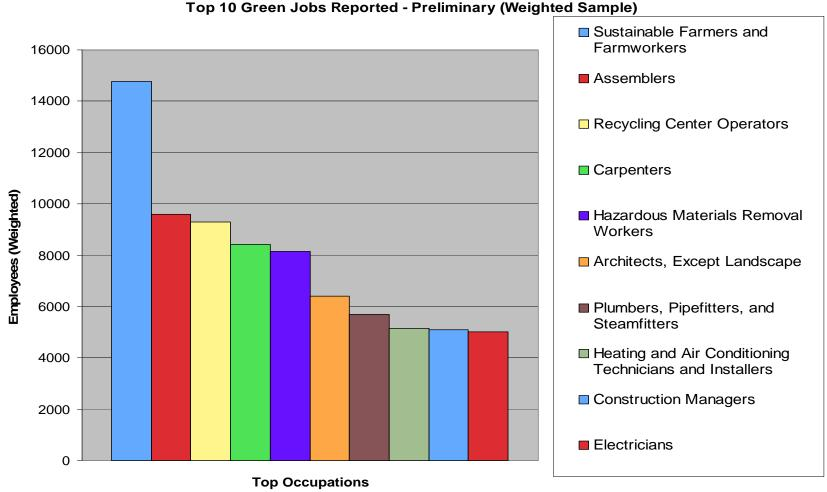
Preliminary Occupational Findings

Employers categorized 127,800 green employees within the 34 green jobs described on the survey. An additional 15,600 workers were reported under "Other Green Job Titles"

Write ins-include:

- Janitors and Cleaners,
- Sustainability Assistants,
- LEED Accredited Professionals,
- Mobile Heavy Equipment Mechanics (maintaining electric forklifts),
- Recyclers (reprocessing on site materials)
- Greater detail will be collected in a subsequent occupational skills survey.

Survey respondents' top green jobs... Farmers, Assemblers, Recyclers, Carpenters ...



Top Surveyed Green Jobs

OES median wage* by training level

High skill—BA or higher

Architect	\$81, 105
Construction Manager	\$101,354

Skilled—2 years of education or training

Carpenters	\$51,839
Electricians	\$53,314
Farmers, Sustainable (emerging)	\$94,164
Plumbers	\$50,643
HVAC Technicians	\$46,625

Up to one year training

Assemblers	\$23,959
Farm Workers, sustainable (emerging)	\$23,476
HAZMAT workers	\$40,520
Recycling Center Operators (emerging)	\$39,678

*Source: 2009 Occupational Employment Statistics. Not a green survey wage!

Next Steps

- Complete data collection
- Analyze complete data
- Review findings with key players
- Prepare summary report, with regional distinctions as warranted by the data
- Prepare industry level reports
- Detailed occupational follow-up surveys and analysis
- Report on occupational skills and workforce development needs

Questions? Thank you!

Feel free to get in touch

Bonnie.Graybill@edd.ca.gov 916.262.2620